



ENVIRONMENTAL PRODUCT DECLARATION

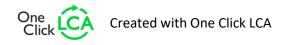
IN ACCORDANCE WITH EN 15804+A2 & ISO 14025 / ISO 21930

Welded timber connector MiTek Finland Oy



EPD HUB, HUB-2253

Published on 13.12.2024, last updated on 13.12.2024, valid until 12.12.2029









GENERAL INFORMATION

MANUFACTURER

Manufacturer	MiTek Finland Oy
Address	Voittajankaari 2, Karstula 43500, Finland
Contact details	mitek.fi@mii.com
Website	www.mitek.fi

EPD STANDARDS, SCOPE AND VERIFICATION

•	
Program operator	EPD Hub, hub@epdhub.com
Reference standard	EN 15804+A2:2019 and ISO 14025
PCR	EPD Hub Core PCR Version 1.1, 5 Dec 2023
Sector	Construction product
Category of EPD	Third party verified EPD
Scope of the EPD	Cradle to gate with options, A4-A5, and modules C1-C4, D
EPD author	Ville Lindén MiTek Finland Oy
EPD verification	Independent verification of this EPD and data, according to ISO 14025: ☐ Internal verification ☑ External verification
EPD verifier	Haiha Nguyen, as an authorized verifier acting for EPD Hub Limited

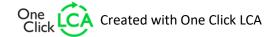
The manufacturer has the sole ownership, liability, and responsibility for the EPD. EPDs within the same product category but from different programs may not be comparable. EPDs of construction products may not be comparable if they do not comply with EN 15804 and if they are not compared in a building context.

PRODUCT

Product name	Welded timber connector
Additional labels	Column base
Product reference	400336, 400337, 400345, 400363, 400346, 400339, 400340, 400343, 400347, 400348, 400349, 400351, 400352, 400353, 401517, 400374, 401607, 401914, 401915, 401916, 400376, 400377, 401012, 401246, 401250, 401251, 401452, 401472, 401473, 401474, 401475, 401558, 402361, 401482, 401483, 401484, 401485
Place of production	Finland Karstula
Period for data	Calendar year 2022
Averaging in EPD	Multiple products
Variation in GWP-fossil for A1-A3	-3,5%/+5,6% %

ENVIRONMENTAL DATA SUMMARY

Declared unit	1 kg
Declared unit mass	1 kg
GWP-fossil, A1-A3 (kgCO ₂ e)	4,12E+00
GWP-total, A1-A3 (kgCO₂e)	4,09E+00
Secondary material, inputs (%)	35.9
Secondary material, outputs (%)	82.9
Total energy use, A1-A3 (kWh)	16.2
Net freshwater use, A1-A3 (m³)	0.04







PRODUCT AND MANUFACTURER

ABOUT THE MANUFACTURER

MiTek Finlands main products are nailplates and Posi-struts for truss manufacturers, builder products and truss design programs and services.

PRODUCT DESCRIPTION

EPD consist timber connectors that are manufactured with steel components partly or completely welded together. Connectors are used for connecting timber columns to concrete footing. EPD includes different type of connectors where the shape, size and individual components differ. Connectors include column bases that are height adjustable and non adjustable and connectors that are connected on top of the concrete footing or into the concrete.

Assembly and the welding of the final product is done by MiTek.

Final product is zinc coated.

Further information can be found at www.mitek.fi.

PRODUCT RAW MATERIAL MAIN COMPOSITION

Raw material category	Amount, mass %	Material origin
Metals	100	EU, Asia
Minerals	-	
Fossil materials	-	
Bio-based materials	-	

BIOGENIC CARBON CONTENT

Product's biogenic carbon content at the factory gate

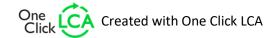
Biogenic carbon content in product, kg C	0
Biogenic carbon content in packaging, kg C	0.011

FUNCTIONAL UNIT AND SERVICE LIFE

Declared unit	1 kg
Mass per declared unit	1 kg
Functional unit	-
Reference service life	-

SUBSTANCES, REACH - VERY HIGH CONCERN

The product does not contain any REACH SVHC substances in amounts greater than 0.1% (1000 ppm).







PRODUCT LIFE-CYCLE

SYSTEM BOUNDARY

This EPD covers the life-cycle modules listed in the following table.

Pro	duct st	tage	Assembly stage				U	se sta	ge			Ei	nd of l	ife stag	ge		Beyond the system boundaries			
A1	A2	А3	A4	A5	B1	B2	В3	В4	В5	В6	В7	C1	C2	С3	C4		D			
×	×	×	×	×	MND	MND	MND	MND	MND	MND	MND	×	×	×	×					
Raw materials	Transport	Manufacturing	Transport	Assembly	Use	Maintenance	Repair	Replacement	Refurbishment	Operational energy use	Operational water use	Deconstruction/ demolition	Transport	Waste processing	Disposal	Reuse	Recovery	Recycling		

Modules not declared = MND. Modules not relevant = MNR

MANUFACTURING AND PACKAGING (A1-A3)

The environmental impacts considered for the product stage cover the manufacturing of raw materials used in the production as well as packaging materials and other ancillary materials. Also, fuels used by machines, and handling of waste formed in the production processes at the manufacturing facilities are included in this stage. The study also considers the material losses occurring during the manufacturing processes as well as losses during electricity transmission.

The manufacturing process for welded timber connectors commences with the purchase of the steel parts used in the products. Steel plates are purchased as pre fabricated to size from supplier from Finland, threaded rods cut to size are purchased

from a supplier from Germany and steel nut, steel pipe, rebar, special adjustment nut and special nut holkki are puchased from a suppliers from Finland. Steel nuts are manufactured in Taiwan, material for the special adjustment nut in Poland, rebar in Norway, steel for holkki from spain and steel pipe in Italy. Pre-purchased externally sourced steel parts are storaged in the designated welding facility. Welding is done with Mag welding machine. Final components are included in to the connector. The assembled product is send to a subcontractor for a zinc treatment process. Finished product is send back to warehouse and shelved to wait an purchase order.

As an order for the product comes in from customer, order content is counted and packed in a cardboard box. In the warehouse forklifts are used for heavy loads.

No waste is produced at MiTek factory in the manufacturing process.

TRANSPORT AND INSTALLATION (A4-A5)

Transportation impacts occurred from final products delivery to construction site (A4) cover fuel direct exhaust emissions, environmental impacts of fuel production, as well as related infrastructure emissions.

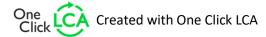
A4

Manufacturer transports the finished product to customer. Average transport distance from the warehouse to customer is calculated from transporter data and used in calculation as 378km. This is calculated averaging the distance and weight of the shipment. Transport method assumed to be used is lorry 16-32m, EURO5.

Α5

Product is installed to the building with screws and or bolts. Screws and or bolts are purchased by the builder in some cases same time as the connector. For this calculations it is assumed that screws are manufactured in Taiwan. No waste is produced from the product itself. Packaging material goes to waste treatment.

Electricity consumption of power tools has been included in the calculation.







PRODUCT USE AND MAINTENANCE (B1-B7)

This EPD does not cover the use phase.

Air, soil, and water impacts during the use phase have not been studied.

PRODUCT END OF LIFE (C1-C4, D)

C1-Deconstruction:

The product is removed from the construction by powertool.

C2-Transport to waste processing facility or landfill:

No data is available for the average distance from demolition site to recycling centre and since every journey will be different. A distance and mode of 50km of truck has been modelled. This will allow endusers of the EPD to calculate their own bespoke impacts for the module C2 based on the predicted route and distance their disassembled product will take.

C3-Waste processing:

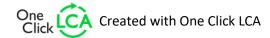
It is assumed that 98% of the steel per declared unit will go to recycling and 2% to landfill according to the Finnish default metal recovery rates listed in CO2data Steel sheet for roofing and cladding, hot-dip galvanized, painted or not-painted, or with COR-TEN surface Version 1.01.001,2024. The impacts associated with recycling are covered in this module.

C4-Disposal:

This scenario assumes that 2% of the product per declared unit will be un-recyclable and transported to landfill, in accordance CO2data Steel sheet for roofing and cladding, hot-dip galvanized, painted or not-painted, or with COR-TEN surface Version 1.01.001,2024.

D-Re-use, recovery and/or recycling potential:

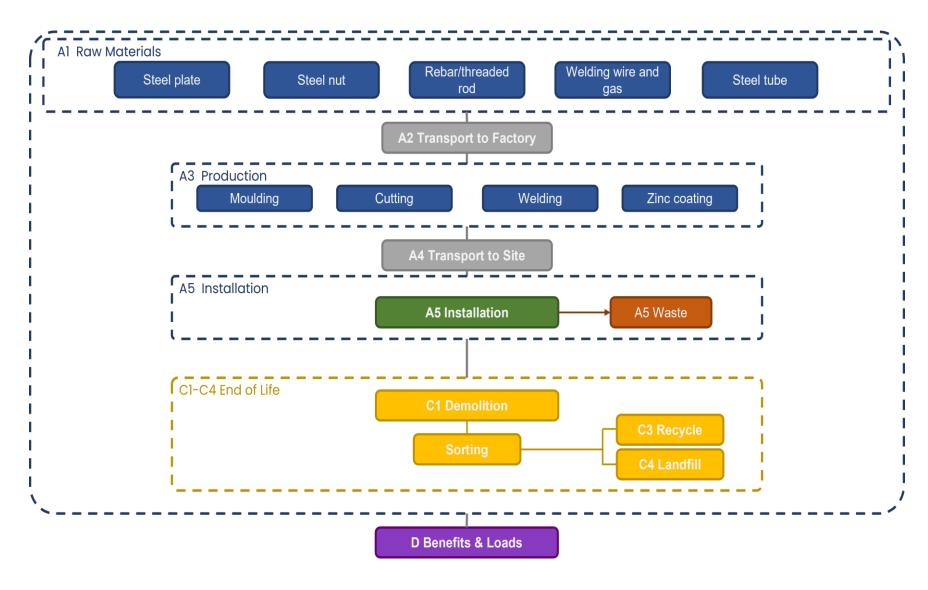
This scenario assumes that 98% of the product per declared unit will be recyclable according to CO2data Steel sheet for roofing and cladding, hot-dip galvanized, painted or not-painted, or with COR-TEN surface Version 1.01.001,2024. No data is available for the pre-existing recycled content in the product.

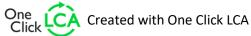






MANUFACTURING PROCESS AND SYSTEM BOUNDARY









LIFE-CYCLE ASSESSMENT

CUT-OFF CRITERIA

The study does not exclude any modules or processes which are stated mandatory in the reference standard and the applied PCR. The study does not exclude any hazardous materials or substances. The study includes all major raw material and energy consumption. All inputs and outputs of the unit processes, for which data is available for, are included in the calculation. There is no neglected unit process more than 1% of total mass or energy flows. The module specific total neglected input and output flows also do not exceed 5% of energy usage or mass.

ALLOCATION, ESTIMATES AND ASSUMPTIONS

Allocation is required if some material, energy, and waste data cannot be measured separately for the product under investigation. All allocations are done as per the reference standards and the applied PCR. In this study, allocation has been done in the following ways:

Data type	Allocation
Raw materials	No allocation
Packaging material	No allocation
Ancillary materials	Not applicable
Manufacturing energy and waste	Allocated by mass or volume

AVERAGES AND VARIABILITY

Type of average	Multiple products
Averaging method	Representative product
Variation in GWP-fossil for A1-A3	-3,5%/+5,6% %


EPD averages multiple product types and sizes. Product size varies from 4,6kg to 0,85kg. The representative product is the most sold product in kg and the variation from this is compared to products that represent the minimum and maximum of GWP fossil.

Compared to representative product that is most sold 401472. Comparable products represent the minimum (401607) and maximum (401485) of GWP fossil. Difference on the products is material consumption. All the products are calculated to 1kg of material and parts of the product represented as a percentage of the material in an actual product. Due to size differences of the products the different parts of the product have different percentage of the 1kg of product. Products have material differences on the parts. Other products consists steel plates, threaded rod, steel nuts and steel tube while other products consist steel rebar and steel plates.

All of the products are assembled in the same location and with similar materials.

LCA SOFTWARE AND BIBLIOGRAPHY

This EPD has been created using One Click LCA EPD Generator. The LCA and EPD have been prepared according to the reference standards and ISO 14040/14044. The EPD Generator uses Ecoinvent v3.8, Plastics Europe, Federal LCA Commons and One Click LCA databases as sources of environmental data.





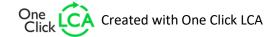


ENVIRONMENTAL IMPACT DATA

CORE ENVIRONMENTAL IMPACT INDICATORS – EN 15804+A2, PEF

Impact category	Unit	A1	A2	А3	A1-A3	A4	A5	B1	B2	В3	B4	B5	В6	B7	C1	C2	С3	C4	D
GWP – total ¹⁾	kg CO₂e	3,71E+00	3,36E-01	4,38E-02	4,09E+00	6,44E-02	6,04E-01	MND	2,61E-03	9,98E-03	2,63E-02	1,27E-04	-1,88E+00						
GWP – fossil	kg CO₂e	3,71E+00	3,36E-01	8,01E-02	4,12E+00	6,44E-02	5,66E-01	MND	2,59E-03	9,97E-03	2,63E-02	1,26E-04	-1,88E+00						
GWP – biogenic	kg CO₂e	0,00E+00	0,00E+00	-3,70E-02	-3,70E-02	0,00E+00	3,72E-02	MND	0,00E+00	0,00E+00	0,00E+00	0,00E+00	0,00E+00						
GWP – LULUC	kg CO₂e	6,50E-03	1,34E-04	6,66E-04	7,30E-03	2,53E-05	3,52E-04	MND	2,34E-05	3,91E-06	2,18E-05	1,19E-07	-8,58E-05						
Ozone depletion pot.	kg CFC-11e	2,21E-07	7,75E-08	6,64E-09	3,05E-07	1,49E-08	3,99E-08	MND	1,46E-10	2,31E-09	1,20E-09	5,11E-11	-7,30E-08						
Acidification potential	mol H⁺e	1,72E-02	1,51E-03	4,27E-04	1,91E-02	2,61E-04	6,49E-03	MND	1,05E-05	4,05E-05	1,21E-04	1,19E-06	-7,72E-03						
EP-freshwater ²⁾	kg Pe	1,85E-04	2,34E-06	3,87E-06	1,92E-04	4,52E-07	2,43E-05	MND	9,78E-08	7,00E-08	1,03E-06	1,32E-09	-7,78E-05						
EP-marine	kg Ne	3,34E-03	4,43E-04	1,29E-04	3,92E-03	7,81E-05	8,67E-04	MND	1,77E-06	1,21E-05	4,63E-05	4,11E-07	-1,60E-03						
EP-terrestrial	mol Ne	3,49E-02	4,89E-03	1,25E-03	4,11E-02	8,61E-04	2,20E-02	MND	2,12E-05	1,33E-04	3,07E-04	4,52E-06	-1,86E-02						
POCP ("smog") ³)	kg NMVOCe	1,24E-02	1,47E-03	2,79E-04	1,41E-02	2,64E-04	3,24E-03	MND	5,64E-06	4,08E-05	8,66E-05	1,32E-06	-9,48E-03						
ADP-minerals & metals ⁴)	kg Sbe	1,39E-04	1,18E-06	3,57E-07	1,40E-04	2,28E-07	1,63E-05	MND	1,04E-08	3,53E-08	8,21E-07	2,90E-10	-3,61E-05						
ADP-fossil resources	MJ	4,59E+01	4,97E+00	2,02E+00	5,29E+01	9,56E-01	6,35E+00	MND	7,82E-02	1,48E-01	1,95E-01	3,46E-03	-1,62E+01						
Water use ⁵⁾	m³e depr.	1,78E+00	2,29E-02	5,05E-02	1,85E+00	4,42E-03	2,27E-01	MND	1,67E-03	6,84E-04	6,35E-03	1,10E-05	-3,22E-01						

¹⁾ GWP = Global Warming Potential; 2) EP = Eutrophication potential. Required characterisation method and data are in kg P-eq. Multiply by 3,07 to get PO4e; 3) POCP = Photochemical ozone formation; 4) ADP = Abiotic depletion potential; 5) EN 15804+A2 disclaimer for Abiotic depletion and Water use and optional indicators except Particulate matter and Ionizing radiation, human health. The results of these environmental impact indicators shall be used with care as the uncertainties on these results are high or as there is limited experience with the indicator.



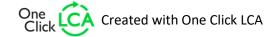




USE OF NATURAL RESOURCES

Impact category	Unit	A1	A2	А3	A1-A3	A4	A5	B1	B2	В3	B4	B5	В6	В7	C1	C2	С3	C4	D
Renew. PER as energy ⁸⁾	MJ	4,48E+00	7,08E-02	9,89E-01	5,54E+00	1,37E-02	5,65E-01	MND	1,91E-02	2,12E-03	3,17E-02	3,01E-05	-1,56E+00						
Renew. PER as material	MJ	0,00E+00	0,00E+00	3,19E-01	3,19E-01	0,00E+00	-3,19E-01	MND	0,00E+00	0,00E+00	0,00E+00	0,00E+00	0,00E+00						
Total use of renew. PER	MJ	4,48E+00	7,08E-02	1,31E+00	5,86E+00	1,37E-02	2,46E-01	MND	1,91E-02	2,12E-03	3,17E-02	3,01E-05	-1,56E+00						
Non-re. PER as energy	MJ	4,59E+01	4,97E+00	2,02E+00	5,29E+01	9,56E-01	6,35E+00	MND	7,82E-02	1,48E-01	1,95E-01	3,47E-03	-1,62E+01						
Non-re. PER as material	MJ	0,00E+00	0,00E+00	2,59E-03	2,59E-03	0,00E+00	-2,59E-03	MND	0,00E+00	0,00E+00	0,00E+00	0,00E+00	0,00E+00						
Total use of non-re. PER	MJ	4,59E+01	4,97E+00	2,02E+00	5,29E+01	9,56E-01	6,34E+00	MND	7,82E-02	1,48E-01	1,95E-01	3,47E-03	-1,62E+01						
Secondary materials	kg	3,59E-01	1,67E-03	2,47E-02	3,85E-01	3,20E-04	4,35E-02	MND	5,33E-06	4,96E-05	3,52E-04	7,28E-07	1,11E+00						
Renew. secondary fuels	MJ	8,32E-04	1,82E-05	1,77E-03	2,62E-03	3,53E-06	5,46E-05	MND	2,29E-08	5,47E-07	2,85E-05	1,90E-08	-2,10E-04						
Non-ren. secondary fuels	MJ	2,92E-22	0,00E+00	0,00E+00	2,92E-22	0,00E+00	0,00E+00	MND	0,00E+00	0,00E+00	0,00E+00	0,00E+00	0,00E+00						
Use of net fresh water	m³	3,51E-02	6,21E-04	1,79E-03	3,75E-02	1,20E-04	5,23E-03	MND	6,92E-05	1,86E-05	1,64E-04	3,79E-06	-3,45E-03						

⁸⁾ PER = Primary energy resources.







END OF LIFE – WASTE

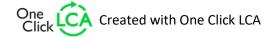
Impact category	Unit	A1	A2	А3	A1-A3	A4	A5	B1	B2	В3	B4	B5	В6	B7	C1	C2	С3	C4	D
Hazardous waste	kg	8,15E-01	5,59E-03	4,75E-03	8,26E-01	1,07E-03	2,03E-01	MND	1,68E-04	1,66E-04	2,55E-03	0,00E+00	-6,31E-01						
Non-hazardous waste	kg	7,00E+00	9,84E-02	1,22E-01	7,22E+00	1,90E-02	9,97E-01	MND	4,15E-03	2,95E-03	8,16E-02	2,40E-02	-3,07E+00						
Radioactive waste	kg	2,11E-04	3,42E-05	1,88E-05	2,64E-04	6,58E-06	1,93E-05	MND	8,24E-07	1,02E-06	1,14E-06	0,00E+00	6,66E-06						

END OF LIFE – OUTPUT FLOWS

Impact category	Unit	A1	A2	А3	A1-A3	A4	A5	B1	B2	В3	B4	B5	В6	В7	C1	C2	С3	C4	D
Components for re-use	kg	0,00E+00	0,00E+00	0,00E+00	0,00E+00	0,00E+00	0,00E+00	MND	0,00E+00	0,00E+00	0,00E+00	0,00E+00	0,00E+00						
Materials for recycling	kg	0,00E+00	0,00E+00	0,00E+00	0,00E+00	0,00E+00	2,10E-02	MND	0,00E+00	0,00E+00	1,18E+00	0,00E+00	0,00E+00						
Materials for energy rec	kg	0,00E+00	0,00E+00	0,00E+00	0,00E+00	0,00E+00	2,30E-03	MND	0,00E+00	0,00E+00	0,00E+00	0,00E+00	0,00E+00						
Exported energy	MJ	0,00E+00	0,00E+00	0,00E+00	0,00E+00	0,00E+00	1,20E-02	MND	0,00E+00	0,00E+00	0,00E+00	0,00E+00	0,00E+00						

ENVIRONMENTAL IMPACTS – EN 15804+A1, CML / ISO 21930

Impact category	Unit	A1	A2	А3	A1-A3	A4	A5	B1	B2	В3	B4	B5	В6	В7	C1	C2	С3	C4	D
Global Warming Pot.	kg CO₂e	3,65E+00	3,33E-01	8,06E-02	4,07E+00	6,38E-02	5,48E-01	MND	2,56E-03	9,88E-03	4,22E-02	1,24E-04	-1,78E+00						
Ozone depletion Pot.	kg CFC-11e	1,98E-07	6,14E-08	5,80E-09	2,65E-07	1,18E-08	3,68E-08	MND	1,27E-10	1,83E-09	1,00E-09	4,05E-11	-8,17E-08						
Acidification	kg SO₂e	1,40E-02	1,18E-03	3,19E-04	1,55E-02	2,03E-04	4,42E-03	MND	8,63E-06	3,14E-05	9,60E-05	8,98E-07	-6,23E-03						
Eutrophication	kg PO ₄ ³e	7,24E-03	2,52E-04	1,68E-04	7,66E-03	4,61E-05	1,50E-03	MND	3,77E-06	7,13E-06	1,60E-04	1,94E-07	-3,26E-03						
POCP ("smog")	kg C₂H₄e	1,29E-03	4,62E-05	1,66E-05	1,35E-03	8,32E-06	2,54E-04	MND	3,92E-07	1,29E-06	9,52E-06	3,76E-08	-1,08E-03						
ADP-elements	kg Sbe	1,38E-04	1,15E-06	3,35E-07	1,40E-04	2,23E-07	1,62E-05	MND	1,05E-08	3,46E-08	8,17E-07	2,86E-10	-3,60E-05						
ADP-fossil	MJ	4,57E+01	4,97E+00	1,93E+00	5,26E+01	9,56E-01	6,35E+00	MND	7,41E-02	1,48E-01	1,95E-01	3,46E-03	-1,62E+01						







VERIFICATION STATEMENT

VERIFICATION PROCESS FOR THIS EPD

This EPD has been verified in accordance with ISO 14025 by an independent, third-party verifier by reviewing results, documents and compliancy with reference standard, ISO 14025 and ISO 14040/14044, following the process and checklists of the program operator for:

- This Environmental Product Declaration
- The Life-Cycle Assessment used in this EPD
- The digital background data for this EPD

Why does verification transparency matter? Read more online This EPD has been generated by One Click LCA EPD generator, which has been verified and approved by the EPD Hub.

THIRD-PARTY VERIFICATION STATEMENT

I hereby confirm that, following detailed examination, I have not established any relevant deviations by the studied Environmental Product Declaration (EPD), its LCA and project report, in terms of the data collected and used in the LCA calculations, the way the LCA-based calculations have been carried out, the presentation of environmental data in the EPD, and other additional environmental information, as present with respect to the procedural and methodological requirements in ISO 14025:2010 and reference standard.

I confirm that the company-specific data has been examined as regards plausibility and consistency; the declaration owner is responsible for its factual integrity and legal compliance.

I confirm that I have sufficient knowledge and experience of construction products, this specific product category, the construction industry, relevant standards, and the geographical area of the EPD to carry out this verification.

I confirm my independence in my role as verifier; I have not been involved in the execution of the LCA or in the development of the declaration and have no conflicts of interest regarding this verification.

HaiHa Nguyen, as an authorized verifier acting for EPD Hub Limited 13.12.2024





